

# **Quick Parts Kit Guide**

The Popular Service Rebuild Kits for HOLLAND Fifth Wheels, Landing Gear, and SAF Trailer Suspensions







## **ORIGINAL PARTS**

Preserving the premium performance of your SAF-HOLLAND fifth wheels, axle suspensions, and landing gear requires service parts manufactured with the same original OEM quality as our first fit parts and components. This catalog conveniently provides you with a comprehensive listing of the most popular service parts and kits needed to meet your fleet customer's service needs enabling them to get back on the road to making money.

Stocking the most popular service kits streamlines your inventory control, reduces required shelf space, and simplifies your operation. And most importantly, they ensure you're getting SAF-HOLLAND 100% original quality, original performance, and original reliability. This catalog will assist with quickly leading you to the appropriate kit required. Authorized distributors and dealers can order from one of our Parts Distribution Centers. Fleets can order them through traditional parts sources.

Remember... SAF-HOLLAND Original Parts are OEM quality to ensure peak performance and provide long life to keep your customers on the road.

## **ALWAYS SPECIFY ORIGINAL**

Original Quality, Original Performance, Original Reliability

This catalog is only a portion of all the service parts and kits available from SAF-HOLLAND. Contact one of our helpful customer service representatives at 1-800-876-3929 for assistance.

ORIGINAL QUALITY ORIGINAL PERFORMANCE ORIGINAL RELIABILITY







## **SAF-HOLLAND QUICK PARTS KIT GUIDE**

#### CONTENTS

Fifth Wheels	4 – 9
Landing Gear	10 – 15
Trailer Suspensions	16 – 21
Air Disc Brakes	22 – 27
Service Tools	28 – 31

# PRODUCT WEBSITES

HollandFifthWheels.com

SAFDiscBrakeParts.com

SAFP89DiscBrakes.com

SAFP89PlusDiscBrakes.com

ULX40.com

CBX40.com

CBXAeroBeam.com

**NEWAYSuspensions.com** 

HollandLandingGear.com

HollandCouplings.com



#### **EMAIL CONTACTS**

Aftermarket Sales amsales@safholland.com

**Aftermarket Service and Warranty** service@safholland.com

# REQUIRE PARTS OR TECHNICAL SUPPORT?

Need assistance with service parts or technical support for SAF, HOLLAND or NEWAY products? The SAF-HOLLAND numbers below connect you with one of our knowledgeable aftermarket customer service representatives.

USA 800.876.3929

Canada 519.537.3494

Mexico 52.55.5362.8843



# **Popular Fifth Wheel Kits**











## **FW35**

Holland

CAPACITY:

**REBUILD KIT** 

RK-331-A-L (LH)

RK-331-A-80-L (AIR)

RK-09559 (OPTIONAL LUBE TUBE KIT)

RK-331-A (RH)

**JAW KIT** 

RK-351-07296

**HANDLE KIT** 

RK-08415-1

XA-331-A-L-P (LH)

XA-331-A-80-L-P (AIR)

55,000 LBS. (25,000 kg)

MAX VERTICAL LOAD

150,000 LBS. (68,000 kg)

MAX DRAWBAR PULL

XA-331-A-P (RH)

XA-351-A-L-P (LH) XA-351-A-P (RH) XA-351-A-80-L-P (AIR)



150,000 LBS. (68,000 kg) MAX DRAWBAR PULL

#### **REBUILD KIT**

RK-351-A-L (LH) RK-351-A (RH) RK-351-A-80-L (AIR)

RK-09559 (OPTIONAL LUBE TUBE KIT)

#### **JAW KIT**

RK-351-07296



#### **HANDLE KIT**

RK-08415-1



#### **POCKET INSERTS**

RK-PKT-2



MANUAL SECONDARY LOCK KIT

#### YOKE/SHAFT/CAM KIT

RK-351-12415-L (LH) RK-351-12415-R (RH) RK-351-12415-L80 (AIR)



#### YOKE/SHAFT/CAM KIT

RK-351-12415-L (LH) RK-351-12415-R (RH) RK-351-12415-L80 (AIR)



0

#### MANUAL SECONDARY LOCK KIT

**LUBE PLATE & POCKET INSERTS** 

RK-331-3 (POCKET INSERTS AND LUBE PLATES) RK-331-1 (POCKET INSERTS NOT INCLUDED) **RK-PKT-2** (POCKET INSERTS ONLY)

RK-311-12414



#### **AUTOMATIC SECONDARY LOCK**

RK-351-12414-L RK-351-12414-R

RK-351-12414



### **AUTOMATIC SECONDARY LOCK**

RK-311-12414-L RK-311-12414-R



## Holland

**DISCONTINUED REPLACED BY FW33** (RECOMMENDED ALTERNATIVE)

CAPACITY: 55,000 LBS. (25,000 kg) MAX VERTICAL LOAD

150,000 LBS. (68,000 kg) MAX DRAWBAR PULL

#### **REBUILD KIT**

RK-311-A-L (LH) RK-311-A (RH) RK-311-A-80-L (AIF



#### **JAW KIT**

RK-311-07296



#### **HANDLE KIT**

RK-08415-1



RK-311-12415-L (LH) RK-311-12415-R (RH) RK-311-12415-L80 (AIR)

YOKE/SHAFT/CAM KIT



#### MANUAL SECONDARY LOCK KIT

RK-311-12414



#### **AUTOMATIC SECONDARY LOCK**

RK-311-12414-L RK-311-12414-R



NOTE: If the HOLLAND fifth wheel kit you are looking for is not mentioned in this catalog, please contact our customer service representatives for assistance - 800.876.3929.





XA-AL-A-P (LH) XA-AL-A-P (RH) XA-AL-A-80-L-P (AIR)

FOR **GEN I, II & III**IDENTIFICATION, REFER TO
XL-FW10049UM-en-US

CAPACITY:

55,000 LBS. (25,000 kg) MAX VERTICAL LOAD

150,000 LBS. (68,000 kg) MAX DRAWBAR PULL

#### **REBUILD KIT**

RK-AL-A-L-LL (GEN III)
RK-AL-A-L-4 (GEN IV)
RK-AL-A-80-L-4 (GEN IV AIR)

SAF-HOLLAND strongly suggests FWAL retrofit kit RK-AL-12462

with Gen I and Gen II top plates.

#### JAW KIT

RK-AL-A-80-L-LL (GEN II AIR)

RK-AL-11078-LL (GEN III & IV LOW LUBE)

SAF-HOLLAND strongly suggests FWAL retrofit kit RK-AL-12462 with Gen I and Gen II top plates.

#### **HANDLE KIT**

RK-AL-12308-AR (AIR) RK-AL-12308 (GEN I, II, III)

#### **LUBE PLATE**

RK-AL-1



#### **POCKET INSERTS**

RK-PKT-3 (GEN I & II)
RK-PKT-2 (GEN III & IV)



## Holland

## **FW17**

XA-171-A-L-P XA-171-A-80-L-P (AIR RELEASE)

FOR **GEN I & GEN II**IDENTIFICATION, REFER TO
XL-FW20195PM-en-US

CAPACITY:

50,000 LBS. (22,679 kg) MAX VERTICAL LOAD

150,000 LBS. (68,000 kg) MAX DRAWBAR PULL

#### **REBUILD KIT**

RK-17-A-L-H RK-17-A-80-L-H (AIR)



#### **JAW KIT**

RK-171-12305 INCLUDES GEN I & II HARDWARE

AIR RELEASE REQUIRES FULL REBUILD KIT



#### **HANDLE KIT**

RK-171-12308 INCLUDES GEN I & II HARDWARE



#### **POCKET INSERTS**

RK-PKT-2







## FW0070



## FW8



## FWS1





70,000 LBS. (32,000 kg) MAX VERTICAL LOAD

200,000 LBS. (91,000 kg) MAX DRAWBAR PULL



MAX VERTICAL LOAD

150,000 LBS. (68,000 kg) MAX DRAWBAR PULL



50,000 LBS. (22,679 kg) MAX VERTICAL LOAD

150,000 LBS. (68,000 kg) MAX DRAWBAR PULL

#### **REBUILD KIT**

#### 9" MOUNT HEIGHT

RK-65014 2" KINGPIN RK-65015 3 5" KINGPIN



#### 8" MOUNT HEIGHT

RK-65014-1 2" KINGPIN

RK-65015-1 3.5" KINGPIN

#### **REBUILD KIT**

RK-201-A3-L (LH) RK-201-A3 (RH)



FOR FIFTH WHEELS MANUFACTURED PRIOR TO 1999, ADD WEDGE KIT RK-09590-W

#### **REBUILD KIT**

RK-FWS-A-L



#### **JAW KIT**

RK-65024 KINGPIN JAW

RK-65024-1 FOR 3.5" KINGPIN JAW



#### **JAW KIT**

RK-4109939 **MAAAAAAAAAAA** 

#### **HANDLE KIT**

RK-10990



**HANDLE KIT** 

XA-1117-H 9" MOUNT XA-03715 8" MOUNT

# RK-09556 (RH)

#### **POCKET INSERTS**

**RK-PKT-2** 



**HANDLE KIT** RK-09557 (LH)







TWO FITTINGS ON AIR CYLINDER CAPACITY: 50,000 LBS. (22,679 kg)

MAX VERTICAL LOAD 150,000 LBS. (68,000 kg) MAX DRAWBAR PULL



#### **REBUILD KIT**

**RK-351-TT** 



#### **JAW KIT**

RK-12197

#### **BUSHINGS**

XB-0011



## BRACKET CONNECTION KIT

RK-12058



#### **AIR CYLINDERS**

XA-12055 FOR XA-351-TT-1-P – NO FITTINGS ON AIR CYLINDER

XA-12057 FOR XA-351-TT-2-P = TWO FITTINGS ON AIR CYLINDER



#### **POCKET INSERT KIT**

**RK-PKT-5** 



#### FW03344 Holland TERMINAL TRACTOR

DISCONTINUED (REPLACED BY FW35TT -RECOMMENDED ALTERNATIVE)

CAPACITY:

50,000 LBS. (22,679 kg) MAX VERTICAL LOAD

150,000 LBS. (68,000 kg) MAX DRAWBAR PULL



#### **REBUILD KIT**

RK-351-03505 AIR CYLINDER -1 PORT, 45° ELBOW

RK-351-03505-3 AIR CYLINDER 2 PORT, NO ELBOW

RK-351-03505-4 AIR CYLINDER -2 PORT, 45° ELBOW



#### **JAW KIT**

RK-351-08332-1



#### **BUSHINGS**

XB-0011



## BRACKET CONNECTION KIT

RK-12058



#### **AIR CYLINDERS**

XA-2524-R-13-1 1 PORT

XA-2524-R-13-4 2 PORTS



#### **POCKET INSERT KIT**

XA-03423 SOLD INDIVIDUALLY -TWO REQUIRED





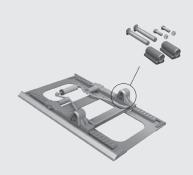


### **MOUNTING BRACKET CONNECTION KITS**






FOR TRADITIONAL SLIDER & STATIONARY

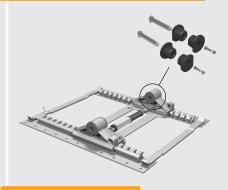


FOR STATIONARY
INTEGRATED PLATE MOUNT



RK-10605
BRACKET
CONNECTION KIT
CONNECTION KIT
FOR FW17 GEN II
ONLY


FOR ILS SLIDER & STATIONARY



FOR ANGLE MOUNT







**RK-12058** 

BRACKET CONNECTION KIT



FOR TERMINAL TRACTOR FABRICATED FOOT MOUNT





# **Popular Landing Gear Kits**







## Holland MARK V<sup>TM</sup>

**BEVEL AND PINION GEAR** 

**RK-11286** – 1 SPEED LEG

**RK-11362** - 2 SPEED LEG

**GEARBOX REPAIR KIT** 

**RK-11287** 



## LEG WITH 4.5" SAND SHOE

Left-Hand Leg	
XA-S9-3A105	16.5" Travel
XA-S9-5A105	18.7" Travel

Right-Hand Leg	(Gear Box)
XA-S8-3A105	16.5" Travel
XA-S8-5A105	18.7" Travel



#### LEG WITH 2" LOW-PROFILE SAND SHOE

Left-Hand Leg	
XA-S9-3A113	16.5" Travel

## Right-Hand Leg (Gear Box) XA-S8-3A113 16.5" Travel

#### LEG WITH SELF-LEVELING FOOT

16.5" Travel
18.7" Travel

Right-Hand Leg (Gear Box)		
XA-S8-3A001	16.5" Travel	
XA-S8-5A001	18.7" Travel	



#### LEG WITH REMOVABLE CUSHION FOOT

	Left-Hand Leg	
	XA-S9-3A024	16.5" Travel
	Right-Hand Leg	(Gear Box)
	XA-S8-3A024	16.5" Travel
200		
F (	~~~~	
	The state of the s	







## LEG WITH 4.5" SAND SHOE

Left-Hand Leg	
LG2T01-710000000	17" Travel

Right-Hand Leg (Gear Box)

LG2T01-720000000 17" Travel



LEG WITH 2" LOW-PROFILE SAND SHOE

#### Left-Hand Leg

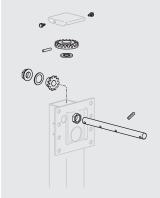
LG2T03-710000000 17" Travel

Right-Hand Leg (Gear Box)

LG2T03-720000000 17" Travel

#### **BEVEL AND PINION GEAR**

#### **RK-11488**



**GEARBOX REPAIR KIT** 

**RK-11489** 



LEG WITH
LOW-PROFILE
REMOVABLE
CUSHION FOOT

#### Left-Hand Leg

LG2T0Z-710000000 17" Travel

#### Right-Hand Leg (Gear Box)

LG2T0Z-720000000 17" Travel



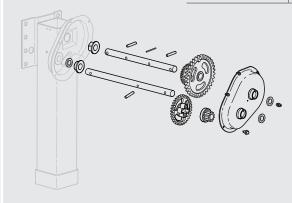
LEG WITH HEAVY-DUTY LOW PROFILE FOOT

#### **Left-Hand Leg**

LG2T09-7100E9000 17" Travel

#### Right-Hand Leg (Gear Box)

LG2T09-7200E9000 17" Travel





## Holland ATLAS™ 55



**BEVEL AND PINION GEAR** 

RK-11442



#### LEG WITH 4.5" SAND SHOE

Left-Hand Leg	
LG4001-710000000	17" Travel
LG4001-910000000	19" Travel

Right-Hand Leg (Gear Box)		
LG4001-720000000	17" Travel	
LG4001-920000000	19" Travel	



#### LEG WITH 2" LOW-PROFILE SAND SHOE

Left-Hand Leg	
LG4003-710000000	17" Travel
LG4003-910000000	19" Travel

#### Right-Hand Leg (Gear Box)

5	,
LG4003-720000000	17" Travel
LG4003-920000000	19" Travel



#### LEG WITH REMOVABLE CUSHION FOOT

Left-Hand Leg	
LG400B-710000000	17" Travel
LG400B-910000000	19" Travel

## Right-Hand Leg (Gear Box)

LG400B-720000000 1	1/" Iravel
LG400B-920000000 1	19" Travel

## Holland ATLAS™ 65





#### LEG WITH 4.5" SAND SHOE

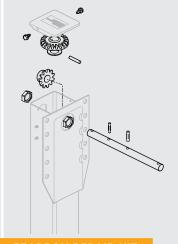
Left-Hand Leg	
1025300006460	17" Travel
1025300006520	19" Travel
Right-Hand Leg (Ge	ear Box)
Right-Hand Leg (Ge 1025300006450	ear Box)



## LEG WITH 2" LOW-PROFILE SAND SHOE

Left-Hand Leg	
1025300006620	17" Travel
1025300006410	19" Travel

Right-Hand Leg (Ge	ear Box)
1025300006610	17" Travel
1025300006420	19" Travel



**BEVEL AND PINION GEAR** 

RK-11682



**Left-Hand Leg** 

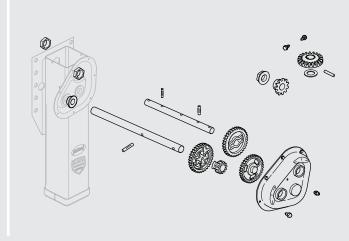
1025300008680

_		
П	Right-Hand Leg (Ge	ar Box)
Г	1025300008670	19" Travel
	1025300007030	17" Travel

19" Travel

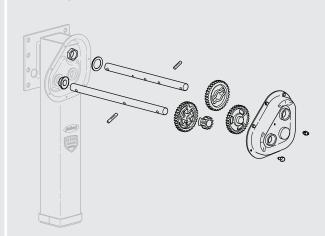
#### **GEARBOX REPAIR KIT**

#### RK-11683



#### **GEARBOX REPAIR KIT**

#### **RK-11443**

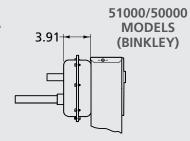


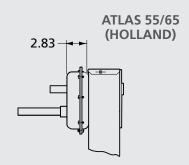


#### ORIGINAL PARTS REBUILD KITS FOR DISCONTINUED BINKLEY MODELS

#### **OUICK TIP**

NOT SURE WHICH MODEL YOU HAVE?
- MEASURE GEARBOX DEPTH







51000

**SERIES** 



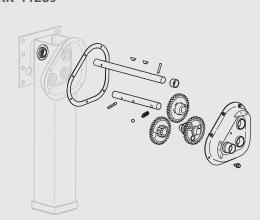


**50000** SERIES



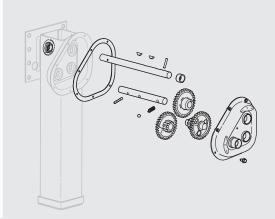
#### **GEAR BOX REPAIR KIT**

**RK-11289** 



#### **GEAR BOX REPAIR KIT**

**RK-11285** 







## **LANDING GEAR FOOTWARE AND ACCESSORIES**

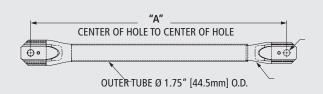
		CLASSIC	ATLAS 55	ATLAS 65	MARK V	MARK V HD
CAND CHOES	Low Profile 10" x 10" x 2"	50616008				
SAND SHOES	High Profile 10" x 10" x 4.5"	50616001				
AXLE KITS	Hollow	50616023				
AXLE KIIS	Solid					
REMOVABLE CUSHION	Standard RCF	N/A	LG0048-01	LG0048-10	RK-V-024	
FOOT	Low Profile RCF	716059			N	I/A
	68" Cross Shaft	LG0094				
ACCESSORIES	Crank Handle	50644000			5064	14015
	Brace Ear and Crank Handle Carrier Hardware Kit	LG2789		LG2790		



### **LANDING GEAR ADJUSTABLE STRUT BRACES**

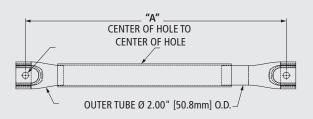


PART NO		"A" [mm]	WEIGHT LBS. [kg]
50618006	5	26.00" [660.4] TO 41.00" [1041.4]	5.30 [2.40]
50618007	7	42.00" [1066.8] TO 57.00" [1447.8]	7.00 [3.18]
50618008	3	56.00" [1422.4] TO 72.00" [1828.8]	9.10 [4.13]



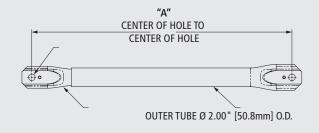


NO.	"A" [mm]	WEIGHT LBS. [kg]
50618009	26.00" [660.4] TO 41.00" [1041.4]	13.60 [6.17]
50618010	35.00" [889.0] TO 54.00" [1371.6]	18.10 [8.21]
50618011	56.00" [1422.4] TO 72.00" [1828.8]	25.20 [11.43]



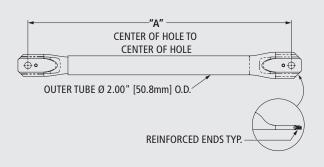


PART NO.	"A" [mm]	WEIGHT LBS. [kg]
50618012	26.00" [660.4] TO 41.00" [1041.4]	6.50 [2.95]
50618013	42.00" [1066.8] TO 57.00" [1447.8]	8.80 [3.99]
50618014	56.00" [1422.4] TO 72.00" [1828.8]	11.10 [5.03]





			WEIGHT
PART NO.	DESCRIPTION	"A" [mm]	LBS. [kg]
50618031	Brace, Med Duty ADJ 56-72"	56[1422.4] TO 72[1828.8]	14.60 [6.62]
50618030	Brace, Med Duty ADJ 42-57"	42[1066.8] TO 57[1447.8]	10.80 [4.90]
50618029	Brace, Med Duty ADJ 26-41"	26[660.4] TO 41[1041.4]	8.00 [3.63]





Popular Suspension Kits – Air, Mechanical and Disc Brakes





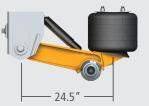


## **SAF** CBX FIXED FRAME SERIES KITS

#### TRAILING ARM IDENTIFICATION

NOT SURE WHICH MODEL YOU HAVE? COMPARE TO THE TRAILING ARM DESIGNS SHOWN BELOW.

**245** (CBX23, CBX25 & CBX25/30) **317** (CBX23)







33.8"

#### FRAME BRACKET **IDENTIFICATION**

WINGED

**NON-WINGED** 





#### CBX23



CBX23 245 – NON-WINGED				
RIDE HEIGHT	SHOCK ABSORBER	AIR SPRING		
14″	90045381	90557397		
15″	90045608	90557398		
16″	90045299	90557399		
17″	90045299	90557399		
CBX23 3	17 – NON-WIN	GED		
14″	90045607	90557403		
15″	90045608	90557403		
16″	90045299	90557404		
17″	90045299	90557404		
CBX23 24	45 – WINGED			
14"	90044868	90557397		
15″	90045381	90557398		
16″	90044162	90557399		
17″	90044162	90557399		
CBX23 3	17 – WINGED			
14″	90045381	90557373		
15″	90045607	90557373		
16″	90044162	90557404		
17″	90044162	90557404		

#### CBX25



CBX25 245 – NON-WINGED

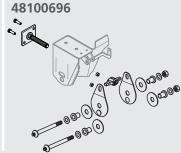
RIDE HEIGHT		
14″	90045381	90557400
15″	90045608	90557401
16″	90045299	90557402
17″	90045299	90557402
CBX25 33	38 – NON-WIN	GED
14″	90045608	90557376
15″	90044162	90557376
16″	90045054	90557377
17″	90045054	90557377
CBX25 24	15 – WINGED	
14″	90044868	90557400
15″	90045381	90557401
16″	90044162	90557402
17″	90044162	90557402
CBX25 33	88 – WINGED	
14″	90045607	90557376
15″	90045608	90557376
16″	90045040	90557377
17″	90045040	90557377

### CBX25/30



CBX25/30 245 – NON-WINGED		
RIDE HEIGHT	SHOCK ABSORBER	AIR SPRING
14"	90045607	90557410
15″	90045608	90557410
16″	90045299	90557409
17″	90045299	90557409
CBX25/30	) 338 – NON-V	WINGED
14"	90044868	90557410
15″	90045607	90557410
16″	90044162	90557409
17″	90044162	90557409
CBX25/30	) 245 – WINGI	ED
14"	90044868	90557410
15″	90045607	90557410
16″	90044162	90557409
17″	90044162	90557409
CBX25/30	) 338 – WINGI	ED
15″	90045607	90557243
17″	90044162	90557243

#### **CBX SWING ALIGN KIT**



#### **CBX PIVOT BUSHING KIT**



#### MAX VALVE HEIGHT CONTROL **VALVE (HCV) KITS**

**50860013** Non-Dump 50860014 Pressure Dump 50860015 Pressure Dump – Normal Flow 50860016 Pressure Dump

- Low Flow

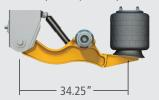


## **SAF** CBX Underslung Fixed Frame Series Kits

#### TRAILING ARM IDENTIFICATION

NOT SURE WHICH MODEL YOU HAVE? COMPARE TO THE TRAILING ARM DESIGN BELOW.

**342** (CBX23u, CBX25u)



## FRAME BRACKET IDENTIFICATION

WINGED

**NON-WINGED** 





#### CBX23u



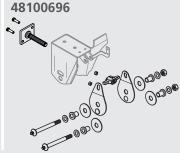
CBX23u 342	– 3" UP TRAVEL -	- NON-WINGED
RIDE HEIGHT	SHOCK ABSORBER	AIR SPRING
6″	90044868	90557403
9″	90044868	90557404
8″	90045608	90557377
9″	90044162	90557377
10″	90045040	90557377
12″	90045666	90557377
CBX23u 342	– 4" UP TRAVEL –	- NON-WINGED
7″	90044868	90557403
8″	90045381	90557404
9″	90045608	90557377
10″	90044162 905573	
12″	90045040 9055737	
13″	90045054 9055737	
14"	90045054	90557119
CBX23u 342	– 3" UP TRAVEL –	- WINGED
6″	90045381	90045381
CBX23u 342	– 4" UP TRAVEL –	WINGED
7″	90045381	90557403
8″	90045608	90557404

#### CBX25u



CBX25u 342 – 4" UP TRAVEL – NON-WINGED		
RIDE HEIGHT	SHOCK ABSORBER	AIR SPRING
8″	90045381	90557404
10″	90044162	90557377
12″	90045040	90557377

#### **CBX SWING ALIGN KIT**



#### **CBX PIVOT BUSHING KIT**



## MAX VALVE HEIGHT CONTROL VALVE (HCV) KITS

50860013 Non-Dump 50860014 Pressure Dump 50860015 Pressure Dump – Normal Flow 50860016 Pressure Dump – Low Flow

## CBXA AEROBEAM™ FIXED FRAME SERIES KITS

## CBXAN23



RIDE HEIGHT	SHOCK ABSORBER	AIR SPRING
14"	90044868	90557397
15″	90045381	90557397
16″	90044162	90557398
17″	90045299	90557399

#### CBXAS23

Standard Hanger



RIDE HEIGHT	SHOCK ABSORBER	AIR SPRING
14″	90044868	90557397
15″	90045607 9055739	
16″	90044669 9055739	
17″	90045669	90557399

#### CBXAS25

Standard Hanger



RIDE HEIGHT	SHOCK ABSORBER	AIR SPRING
14"	90044868	90557400
15″	90045607	90557401
16″	90044669	90557402
17″	90045669	90557399

#### CBXAS30

Standard Hanger

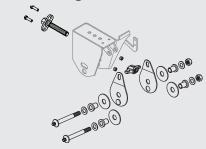


RIDE SHOCK AIR HEIGHT ABSORBER SPRIN		AIR SPRING
14"	90044868	90557480
15″	90045607	90557480
16″	90044299	90557479
17″	90045299	90557479

#### **CBXAN SWING ALIGN KIT**

#### 48100699

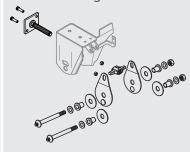
Narrow Hanger



#### **CBXAS SWING ALIGN KIT**

#### 48100696

Standard Hanger



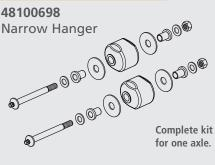
#### **CBXAN PIVOT CONNECTION KIT**

#### 48100700

Narrow Hanger Complete kit for one axle.

#### **CBXAN PIVOT BUSHING KIT**

# 48100698



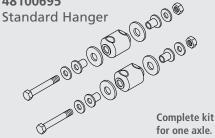
#### **CBXAS PIVOT CONNECTION KIT**

#### 48100697

Standard Hanger Complete kit for one axle.

#### **CBXAS PIVOT BUSHING KIT**

### 48100695



#### MAX VALVE HEIGHT CONTROL **VALVE (HCV) KITS**

**50860013** Non-Dump 50860014 Pressure Dump 50860015 Pressure Dump - Normal Flow 50860016 Pressure Dump Low Flow





## SAF POSILIFT™ AXLE UNIT KITS

#### **CBXA AEROBEAM™ POSILIFT**



FOR USE ON CBXAN23, CBXAS23, CBXAS25, CBXAS30 AND CBXA40 AEROBEAM™ MODELS

#### **BOLT-ON POSILIFT KIT (For CBXA AEROBEAM)**

48100732 - CBXAN (Narrow Width) 48100759 - CBXAS (Standard Width)



#### **BOLT-ON POSILIFT KIT (For CBX)**

#### 44100170

Complete kit for one axle. Includes air springs.

\* Not available for disc brakes on CBX25 338 and CBX25/30 245 suspensions.



#### LIFT AXLE CONTROL VALVES (For CBX and CBXA)

#### 50860011 Electric Air Control Valve



#### 50860009 Manual Air Control Valve

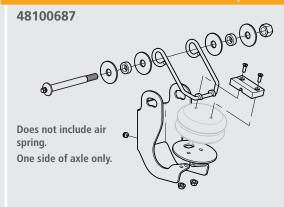


#### **CBX POSILIFT**



FOR USE ON CBX23 AND CBX25 MODELS

#### POSILIFT BRACKET REPLACEMENT KIT (For CBX)



#### **BOLT-ON POSILIFT KIT (For CBX)**





## SAF CBX AIR SLIDER SERIES KITS

## **CBX40**

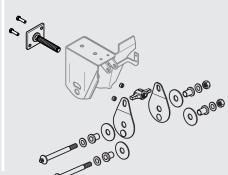
DISCONTINUED **REPLACED BY CBXA40 AEROBEAM** 



RIDE HEIGHT	SHOCK ABSORBER	AIR SPRING
16″	90045298	90557372
16.5″	90044162	
17″	90044162	

#### **SWING ALIGN KIT**

#### 48100696



#### **PIVOT CONNECTION KIT**

#### 48100695



#### **MAX VALVE HEIGHT CONTROL VALVE (HCV) KITS**

**50860013** Non-Dump 50860014 Pressure Dump 50860015 Pressure Dump

 Normal Flow 50860016 Pressure Dump



Low Flow

#### CBX46

#### CBX50

## CBX69







NOTE: Contact Customer Service for CBX46, 50, & 69 kit part number assistance - 800.876.3929.



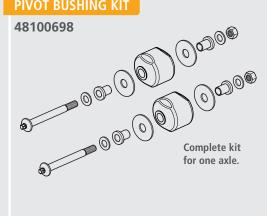
## SAF CBXA AEROBEAM™ AIR SLIDER SERIES KITS

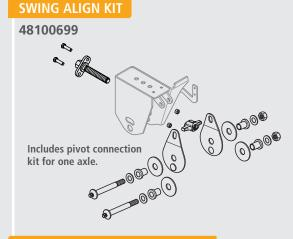
#### CBXA40



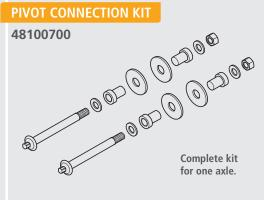
RIDE HEIGHT	SHOCK ABSORBER	AIR SPRING
16″	90045298	90557372
16.5″	90044162	90557372
17″	90044162	90557372
18"	90045040	90557194

#### **PIVOT BUSHING KIT**



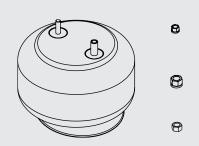


#### **PIVOT CONNECTION KIT**



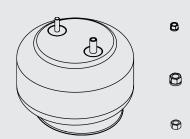
#### **AIR SPRING KIT** (16", 16.5", & 17" Ride Height)

48100650



#### AIR SPRING KIT (18" Ride Height)

48100651



#### MAX VALVE HEIGHT CONTROL VALVE (HCV) KITS

**50860013** Non-Dump 50860014 Pressure Dump 50860015 Pressure Dump Normal Flow 50860016 Pressure Dump Low Flow





### POPULAR SAF MECHANICAL SUSPENSION KITS

SAF ULX40, ULTRALITE™ & DURASYSTEM™ (Binkley)

SAF DLX40 & DURALITE<sup>TM</sup>
(Binkley)

ZFX40 & Z-FRAME
(Binkley)

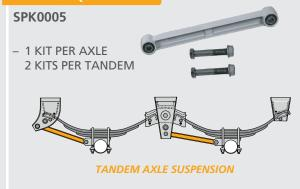






#### KITS APPLY TO ALL MECHANICAL SUSPENSION MODELS

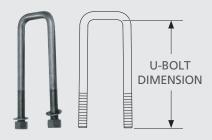
#### FIXED TORQUE ARM KIT

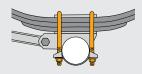


#### **U-BOLT KIT**

SPK0009 9.38" SPK0010 9.88" SPK0011 10.38" SPK0012 10.88" SPK0013 11.38"

2 KITS PER AXLE END
 4 KITS PER AXLE
 8 KITS PER TANDEM
 (INCLUDES NUTS
 AND WASHERS)

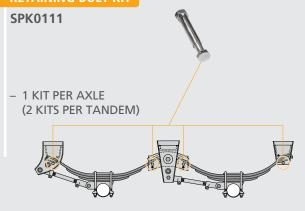




#### ADJUSTABLE TORQUE ARM KIT



#### **RETAINING BOLT KIT**



TANDEM AXLE SUSPENSION

### **POPULAR SAF AIR DISC BRAKE KITS**



# SAF P89 PARALLEL SPINDLE KITS



#### ROTOR REPLACEMENT

51830049



#### **ROTOR ATTACHMENT**

51830051



#### **HUB CAP REPAIR**

2074200000200

STD Grease



**2074200000210** PSI

#### **HUB ASSEMBLY SHORT STUD**

2073300000710



#### **HUB ASSEMBLY LONG STUD**

2073300000720



#### **DUST SHIELD**

1022300000040



#### **ABS SENSOR**

1022300000020





#### **ROTOR REPLACEMENT**

51830049



#### **ROTOR ATTACHMENT**

51830050



#### **HUB ASSEMBLY SHORT STUD**

2073300000730



#### **HUB ASSEMBLY LONG STUD**

2073300000740



#### **DUST SHIELD**

1022300000040



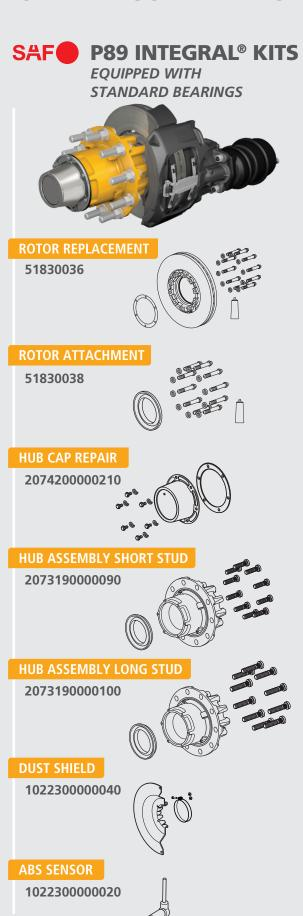
#### **ABS SENSOR**





#### POPULAR SAF AIR DISC BRAKE KITS

# SAF P89 PLUS KITS FEATURES SEALED BEARINGS **ROTOR REPLACEMENT** 51830036 **ROTOR ATTACHMENT** 51830055 **HUB CAP REPAIR** 2074200000200 STD Grease 2074200000210 **HUB ASSEMBLY SHORT STUD** 2073190000120 **HUB ASSEMBLY LONG STUD** 2073190000130 **DUST SHIELD** 1022300000040 **ABS SENSOR**



### POPULAR SAF AIR DISC BRAKE AND CALIPER KITS

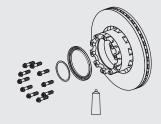


# SAF C88 INTEGRAL® AIR DISC BRAKES KITS



#### ROTOR REPLACEMENT

51830037



#### **ROTOR ATTACHMENT**

03434366300Z



#### **GEN I HUB ASSEMBLY SHORT STUD**

2073190000140 (GEN I)

**2073190000160** (GEN II)



#### GEN I HUB ASSEMBLY LONG STUD KIT

**2073190000150** (GEN I)

**2073190000170** (GEN II)



#### **DUST SHIELD KIT**

1022300000040



#### WABCO ABS KIT

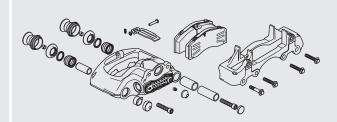
03029024200



## **SAF** SK7 CALIPER KITS

FOR C88 AND P89 INTEGRAL AIR DISC BRAKES

**LEFT CALIPER: 51830039 RIGHT CALIPER: 51830040** 



#### PAD KIT (LH/RH) CU- FREE

03057008503



#### **DIAPHRAGM REBUILD KIT**

03434381400



#### PIN REBUILD KIT

03434381500



#### **SHEAR ADAPTER KIT**

03434381600



#### **MOUNTING BOLTS KIT**





Green Teal
Serial Tag
(SK7 DOES NOT
include SAF
embossed stamp)

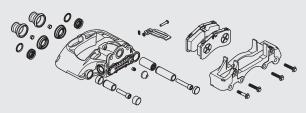


### POPULAR SAF AIR DISC BRAKE CALIPER KITS

## **SAF** ST7 CALIPER KITS

FOR P89 AND P89 PLUS AIR DISC BRAKES

**LEFT CALIPER: 51830052** RIGHT CALIPER: 51830053



#### PAD KIT (LH/RH) CU- FREE

DIAPHRAGM REBUILD KIT

03057000603



03434382300

PIN REBUILD KIT

03434381500







Stamp



**Blue Serial Tag** 



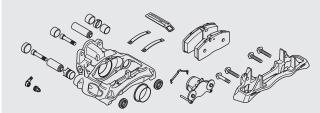
**SAF Embossed** 

## **SAF SBS2220H20 CALIPER KITS**



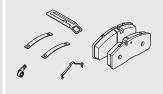
FOR P89 AND P89 PLUS AIR DISC BRAKES

**LEFT CALIPER: 51830062 RIGHT CALIPER: 51830063** 



PAD KIT (LH/RH) CU- FREE

03057009703



THRUST PIECES KIT

03434386300



#### **GUIDE SEAL KIT**

03434386100



#### **RESET SHAFT KIT**

03434386200



#### **MOUNTING BOLTS KIT**

03434366000





**OLD SAF Steel** Serial Tag



**OLD SAF** De-Bossed Stamp



**NEW Haldex Steel Serial Stamp** 



**NEW Haldex De-Bossed Stamp** 

#### **SHEAR ADAPTER KIT**

0000000

03434381600



#### **MOUNTING BOLTS KIT**





# **Popular Service Tools**







## **SAF-HOLLAND ORIGINAL SERVICE TOOLS**



## **SERVICE TOOLS** (See next page for details)

PART NUMBER	DESCRIPTION
FIFTH WHEELS	
TF-04229-1	Rebuild Stand
TF-TLN-5001	Lock Adjustment Tool - 2"
TF-TLN-2500	Slider Spring Compressor
TF-0237	2" Plug
KINGPINS	
TF-0110	Kingpin Wear Gauge
COUPLING PRODUCTS	5
TF-10520	Pintle Hook Wear Gauge – PH-550 Series
TF-10612	Pintle Hook Wear Gauge – PH-300, PH-300-R, PH-400-H
TF-11887	Drawbar Eye Wear Gauge Set
TF-10960	Pintle Hook Gap & Wear Gauge – PH-10RP with Frame Numbers XD-11047 and XE-10635, PH-30RP, PH-30SA, PH-30SB
TF-03147-10	Coupler Plunger Adjustment Tool – PH-210, PH-310, PH-410 Series
TF-10521	Pintle Hook Wear Gauge – PH-760 & 775 Series
TF-10522	Pintle Hook Wear Gauge – PH-T-60-AOL-8, PH-T-60-AOS-L-8, PH-30, PH-35 Series
TF-10523	Pintle Hook Wear Gauge – PH-T-90-A, PH-T-126-A
TF-03147	Coupler Plunger Adjustment Tool – PH-200, PH-300, PH-400, PH-550 Series
DISC AND DRUM BRA	KES
03434332802	Universal Disc Brake Tool Kit
03434332700Z	Brake Adjustment Ring w/Spanner Wrench & Adapter 8/10mm – C88 & P89 Models
04434382800Z	85mm Spindle Nut Socket – C88 Models
04434386200Z	15mm Hub Unit Socket w/ 1/2" Drive – C88 & P89 Models
04434385900Z	24mm Caliper Bolt Socket w/ 3/4" Drive – C88 & P89 Models
01434104100Z	Hub Cap Removal Lever – C88 Model
04434106800Z	Hub Mounting Tool 88mm – C88 Model
48100745	Disc Brake Pad Measuring Tool
SUSPENSIONS	
48100538	Bushing Bearing Service Tool – LSZ
50544012	Bushing Service Tool – ADZ, AD, ART, ADL, RL, RLU, NS, and NL Models
50544015	Bushing Service Tool – CB & CBX Models
XL-AS20060ST-en-US	Trailer Suspension Ride Height Gauge

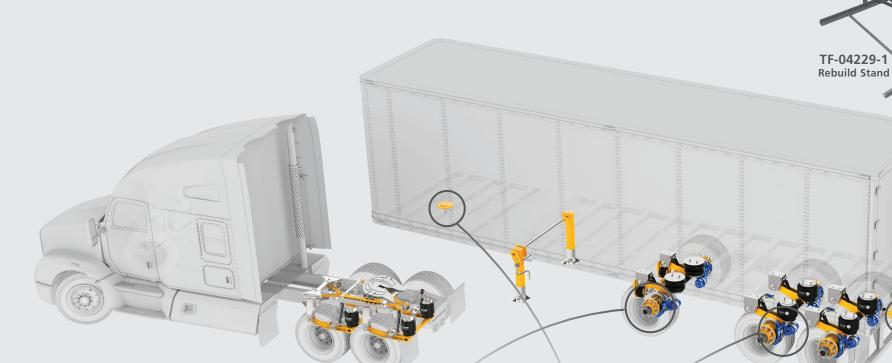
### POPULAR SAF-HOLLAND ORIGINAL SERVICE TOOLS



## SERVICE AND CHECKING TOOLS

## FOR SAF, HOLLAND AND NEWAY PRODUCTS

These service support tools bring added convenience to a fleet's maintenance team when they maintain and inspect SAF and NEWAY air suspensions, SAF air disc brake axles, HOLLAND fifth wheels, kingpins, pintle hooks and drawbars.



#### FIFTH WHEEL SERVICE TOOLS

TF-TLN-5001

for all 2" FW King PM Locks except FWS1, FWS2 and Simplex Models.



**TF-TLN-2500** Slider Spring Compressor - Manual or Air Release



## Haldex

#### **AIR DISC BRAKE TOOLS**

# SAF

SAF





3434332800 **Universal Disc Brake Tool Kit** 





04434382800Z 85mm Spindle Nut Socket for C88



04434382800Z 88mm Hub Mounting Tool for C88



04434385900Z 04434386200Z



24mm Caliper Bolt 15mm Hub Unit Socket Hubcap Removal Lever

#### **SUSPENSION SERVICE TOOLS**



50544012 Bushing Service Tool For: ADZ, AD, ART, and ADL Series RL, RLU, NS and NL Series

50544015 **Bushing Service Tool** For: CBX Series **CB** and **CBY** Series



XL-AS20060ST-en-US **Trailer Suspension** Ride Height Gauge For: CBX Series (5.75" Axles Only)

## KINGPIN WEAR GAUGE



TF-0110 Kingpin Wear Gauge For: 2" and 3.5" Diameter



PINTLE HOOK AND DRAWBAR GAUGE



TF-11887 **Drawbar Eye Wear Gauge Set** 



TF-10520 **Pintle Hook For** PH-550 Series



TF-10960 - Pintle Hook Gap & Wear Gauge

TF-03147-10 - Plunger Adjustment Tool

TF-10521 - Pintle Hook Wear Gauge - PH-760 &775 Series

TF-10522 - Pintle Hook Gap & Wear Gauge - PH-T-60-AOL-8, PH-T-60-AOS-L-8, PH-30 & PH-35 Series

TF-10523 - Pintle Hook Gap & Wear Gauge - PH-T-90-A & PH-T-126-A

TF-03147 - Plunger Adjustment Tool - PH-200, PH-300, PH-400 & PH-550 Series



with 3/4" drive for C88 & P89

with 1/2" Drive for C88 & P89

Amendments and errors reserved ©SAF-HOLLAND, Inc.
SAF-HOLLAND, SAF, HOLLAND, Haldex, NEWAY, KLL, V.ORLANDI, YORK, INTEGRAL
and P89 are trademarks of SAF-HOLLAND S.A., SAF-HOLLAND GmbH, and SAF-HOLLAND, Inc.

0624 XL-MP20036SL-en-US Rev E

#### **Engineering Your Road to Success**

The SAF-HOLLAND® Group is one of the leading international manufacturers of suspension-related assemblies and components for trailers, trucks and buses. Our innovative products increase the efficiency, safety and environmental friendliness of commercial vehicles, contribute to the success of our customers. With around 5,500 employees worldwide, we are at the forefront of shaping the future of the transportation industry.



Trailer Axles and Suspension Systems



Coupling and Lifting Technologies



Brake Solutions and Air Valve Technologies



Suspensions and Components for Commercial Vehicles



Suspensions for Trucks and Buses



Trailer **Telematics** 



Coupling and Lifting **Technologies** 



Trailer Axles and Suspensions Systems

safholland.com

SAF-HOLLAND, Inc. Tel 800.876.3929

**SAF-HOLLAND Canada Limited** Tel 519.537.3494 Western Canada 604.574.7491

**SAF-HOLLAND Mexico** Tel 52.55.5456.8641