

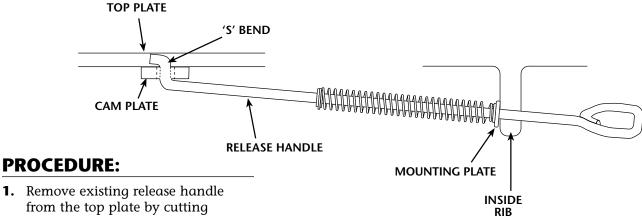




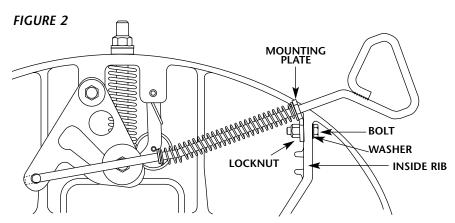
RK-351-09967 **Handle Replacement Kit**

For use on Yellow Freight Dolly and XA-351-A-28-L Holland **Fifth Wheels ONLY**

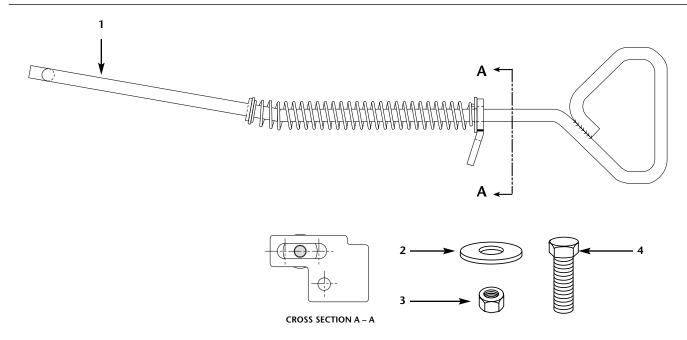
FIGURE 1



- 1. Remove existing release handle from the top plate by cutting through the handle. Discard all release handle parts.
- **2.** Insert the "S" bend leg of the release handle sub assembly up through the bottom hole in the cam plate. (See FIGURE 1.)
- **3.** Bolt the mounting plate (attached to the handle) to the hole in the casting top plate using the 1/2 x $1^3/4$ " long bolt, 1/2" washer, and 1/2" locknut (see FIGURE 2.) Be sure to attach the plate to the inside of the of the "inside" rib on the casting, and that the 1/2" washer is on the headed end of the bolt, as shown in FIGURE 2.
- **4.** Check fifth wheel operation by locking and unlocking it with a Holland lock tester. (Refer to Holland publication XL-FW306-XX for proper operation.)



PARTS BREAKDOWN



KIT CONTENTS

ltem	Part Number	Quantity	Description
1	XA-09973	1	Release Handle Sub-Assembly
2	XB-PW-1732-1-116	1	¹/2″ Washer
3	XB-T-69-A	1	¹/₂″ Lock Nut
4	XB-2083	1	¹/₂‴ x 1³/₄″ HHCS

- Copyright © November 2000 • The Holland Group, Inc.

Holland Hitch Company Divisions:

Holland, MI Whitehouse Station, NJ Denmark, SC Wylie, TX Milpitas, CA

Phone: 888-396-6501 Fax: 800-769-3299

Holland Binkley Co. Warrenton, MO Phone: 636-456-3455 Fax: 636-456-6792

Holland Binkley Co. Axle Products Division Delphos, OH

Phone: 419-692-6015 Fax: 419-692-0503

Holland Neway International, Inc. Muskegon, MI

Phone: 231-773-3271 Fax: 231-766-3893

Holland International, Inc. Holland, MI

Phone: 616-396-6501 Fax: 616-396-1511

Holland Hitch of Canada, Ltd. Woodstock, Ontario • Canada Phone: 519-537-3494 Fax: 800-565-7753

Holland Hitch Western, Ltd. Surrey, British Columbia • Canada Phone: 604-574-7491 Fax: 604-574-0244

Holland Equipment, Ltd. Norwich, Ontario • Canada Phone: 519-863-3414 Fax: 519-863-2398