ULTRALITE[™] and ULX40 SERIES Tandem Slide Suspension with Drum or Disc Brake Axle

Ordering Guide Information: PLEASE DOWNLOAD THIS FORM BEFORE COMPLETING.

This form is designed to collect all necessary information about the suspension application requirements to help determine the appropriate Ultralite™ and ULX40 Series configuration for the trailer build.

For application and selection information, please reference our <u>Trailer Mechanical Suspensions Application Guide</u>.

If you have any questions regarding this document, please feel free to contact SAF-HOLLAND Customer Service at 1.800-876-3929

- Please complete all of the information requested on this ordering guide by filling in all appropriate fields.
- After submitting, print a copy of this ordering guide for your records,by click ing the "PRINT FORM" button.
- To clear the form, click the "CLEAR FORM" button.

GENERAL INFORMATION

 USA
 CANADA

 SAF-HOLLAND, Inc.
 SAF-HOLLAND, Canada Ltd.

 800.876.3929
 519-537-2366



How-To Submit This Ordering Guide:
Submit completed ordering guide by clicking
the "EMAIL" button next one of our
SAF-HOLLAND ordering specialist.

USA	SUBMIT FORM TO:		
	Debbie Doremire		
CANADA			
	Jim Visser	Matt Tubbe	

	CUSTOMER INFORMATION					
	Date:	Estimated Trailers for this Specification:				
	Company Name:	Contact Name:				
	Street Address:					
	City:	State/Providence: Fax:			Zip Code/Postal Code:	
	Telephone:				E-Mail:	
	END USER INFORMATION					
	Company Name:	Contact Name:				
	Street Address:					
	City:		State/Providence:		Zip Code/Postal Code:	
	Telephone:	Fax:			E-Mail:	
SL	IDER/SUSPENSION CONFIGURATION					
	FIXED PORTION OF CONFIGURATION			OPTIONAL PORT	ION OF CONFIGURATION	
	Slide Pin Extractor: Qwik Release®			Suspension Mode	m	
	Axle Spread: 49 inches			Ultralite™ Tande		
	Capacity: 40,000 lb.				′ear Warranty without Axles ›System® Warranty without Axles	
		ULX4		ULX40 Tandem 10 Year DuraSystem [®] with SAF Axles		
				Box Width:	42" Nominal, see Image B 48" Nominal, see Image B	

Box Height:

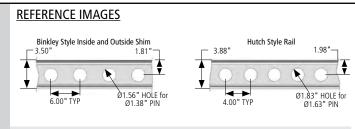
8" Nominal 10" Nominal, see Image A

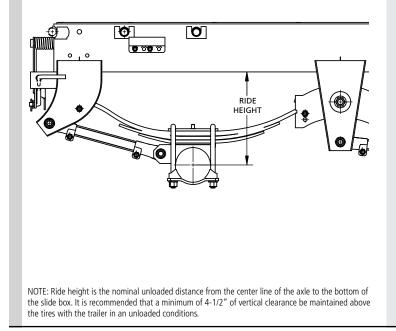




ULTRALITE™ and ULX40 SERIES TANDEM SLIDE SUSPENSION WITH DRUM OR DISC BRAKE AXLE

SLIDER/SUSPENSION CONFIGURATION (Continued)

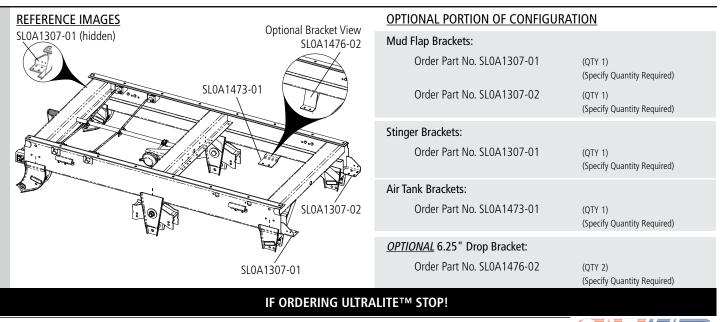




OPTIONAL PORTION OF CONFIGURATION

OF HOMAL FOR HOM OF CONFIGURATION								
Body Rail Style:	1.375" (Binkley Style) Outside Shim							
(See Image to left)	1.375" (Binkley Style) Inside Shim							
	1.625" (Hu	1.625" (Hutch™ Style) Outside Shim						
Pin Configuration:	12"	Spacing	72" Spacing	g, see Ima	ge A			
Spring Type/Ride H SAF Composite	Spring							
14.00" 14.5	50" 14.75	" 15.00"	15.50"	16.00"	16.50"			
354 High Arch		eel Spring						
15.50" 16.0	0" 16.25	" 16.50"	17.00"	17.50"	18.00"			
355 Medium A 14.00" 14.5	50" 14.75	" 15.00") 15.50"	16.00"	16.50"			
356 Low Arch T 13.25" 13.7			14.75"	15.25"	15.75"			
365 High Arch 15.50" 16.0	HD Three Lea	af Steel Spring " 16.50") 17.00"	17.50"	18.00"			
365-01 Low Ar 13.25" 13.7	ch HD Three 75" 14.00	Leaf Steel Spi " 14.25"	ring 14.75"	15.25"	15.75"			
324 High Arch 15.50" 16.0	Two Leaf Ste	el Spring " 16.50"	17.00"	17.50"	18.00"			
325 Medium A 14.00" 14.5			15.50"	16.00"	16.50"			
326 Low Arch T 13.25" 13.7			14.75"	15.25"	15.75"			
360 High Arch 15.50" 16.0	Single Leaf S	teel Spring " 16.50"	17.00"	17.50"	18.00"			
363 Low Arch S 13.25" 13.7	Single Leaf S 75" 14.00	teel Spring "14.25"	14.75"	15.25"	15.75"			

BRACKET CONFIGURATION







TANDEM SLIDE SUSPENSION WITH DRUM OR DISC BRAKE AXLE

ULX40 DRUM BRAKE AXLE CONFIGURATION (Complete Drum or Disc Brake Section as Required)

	FIXED PORTION OF CONFIGURATION	OPTIONAL PORTION OF CONFIGURATION					
	Drum Brake	Spindle: Tapered Parallel					
	Brake Shoe/Lining: SAF Holland Standard	Dual/Wide Base Single: Dual Wide Base Single*					
	Extended Life Linings	* NOTE: 2" outset not approved for tapered axle. See XL-AA20005WI-en-US for axle derating.					
	Axle Rating: 20,000 lb (2 axles)	Brake Size: 16.5" x 7" 16.5" x 8-5/8"					
	Tire Inflation System: 3-Hole, Drilled and tapped w/plugs	OPTIONS SOLD SEPARATELY					
	S-Cam: 28 Spline Standard, Medium Length	Cam Enclosures: (Cam Enclosure Retrofit Kit - Medium Cam)					
	NOTE: Box Width determines Axle Track & Spring Centers 42" Box Width = 71.5" Axle Track & 38" Spring Center 48" Box Width = 77.5" Axle Track & 44" Spring Center	Order Part No. 51830030 (QTY 2) (Specify Quantity Required)					
DR	UM BRAKE WHEEL END CONFIGURATION						
	FIXED PORTION OF CONFIGURATION	OPTIONAL PORTION OF CONFIGURATION					
	Hub Material: Ductile Iron	Lube Type: SAE 80/90 Oil Semi-Fluid					
	Autom. Slack Adjuster: Standard 5.5"	OPTIONS SOLD SEPARATELY					
	Spindle Nut: ZipTorq®	ABS Sensors (Standard 400mm Lead Length) Yes No					
	Drum Material: Cast	Wheel Fasteners: (Flange Nut, M22 x 1.5)					
	Bearing: Standard	Order Part No. 04247301201 (20 needed per axle) (Specify Quantity Required)					
	Wheel Fasteners: 2 Ship Nuts	Dust Shields (Dust Shield Kit):					
	Hubcap Type: Standard Bolt-On	Order Part No. 03005023500Z (2 Needed Per Axle)					
	Brake Chamber: Standard 30/30, 2.5 "Stroke	(Specify Quantity Required)					
	Hub Style: Hub Piloted						
	Seal: Standard Spindle Mount						
	Stud Length: Long						
DIS	C BRAKE AXLE CONFIGURATION 🤕 & 君 (Complete	Drum or Disc Brake Section as Required)					
	FIXED PORTION OF CONFIGURATION	OPTIONAL PORTION OF CONFIGURATION					
	Disc Brake - 22.5"	New P89 - 5 Year Warranty					
	Axle Rating: 20,000 lb (2 axles)	Options: Spindle: Tapered Parallel					
	Tire Inflation System: 3-Hole, Drilled and tapped w/ plugs	Lube Type: SAE 80/90 Oil Semi-Fluid Grease					
	ABS Sensors: (400 mm Lead Lengths) Installed on axles	P89 Plus - 7 Year Warranty *Only available with SAF compact bearing and parallel spindle.					
	Rim Brand/Type: Important clearance information located in XL-SA10070WI.	OPTIONS SOLD SEPARATELY					
		Wheel Fasteners: (Flange Nut, M22 x 1.5) (20 needed per axle)					
	NOTE: Box Width determines Axle Track & Spring Centers 42" Box Width = 71.5" Axle Track & 38" Spring Center 48" Box Width = 77.5" Axle Track & 44" Spring Center NOTE: All disc brake axles come with wheel end components	Order Part No. 04247301201 (Specify Quantity Required) Dust Shields (Dust Shield Kit): (2 Needed Per Axle) Order Part No. 102230000040 (Specify Quantity Required)					







ULTRALITE[™] and ULX40 SERIES TANDEM SLIDE SUSPENSION WITH DRUM OR DISC BRAKE AXLE

DIMENSIONAL VIEWS

